

Arsh Vidya Kendra, Gurugram

Summer Holiday Homework (2024-25)

Name:	
Section :	

Grade – 2

"Salt in the air, sand in my hair, summer vibes everywhere."



Read the following instructions before you begin:

- All the tasks are compulsory.
- All the models and projects have to be submitted in the school after vacation.
- Do read English and Hindi chapters daily.

ENGLISH

LITERATURE:-

- Read and learn Lesson -3 A Helpful Boy, Lesson- 4 Tom And John and do page- 22,25,26 and 27 in the book.
- Make a creative chart on A3 sheet Roll number-1 to 7 (Any 1)
 (Pronoun, Verb ,Sight words , Short Story)

GRAMMAR:-

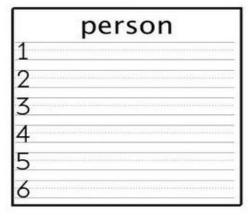


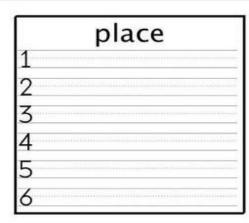
Noun: Naming words are called noun.

What Kind of Noun?

Directions: Read the nouns in the box. Write the nouns into the correct categories.

teacher elephant dog school computer restaurant hospital starfish nurse pencil cow police-station carpet father girl ladybug eyeglasses theatre toothbrush chicken library barber shoes farmer









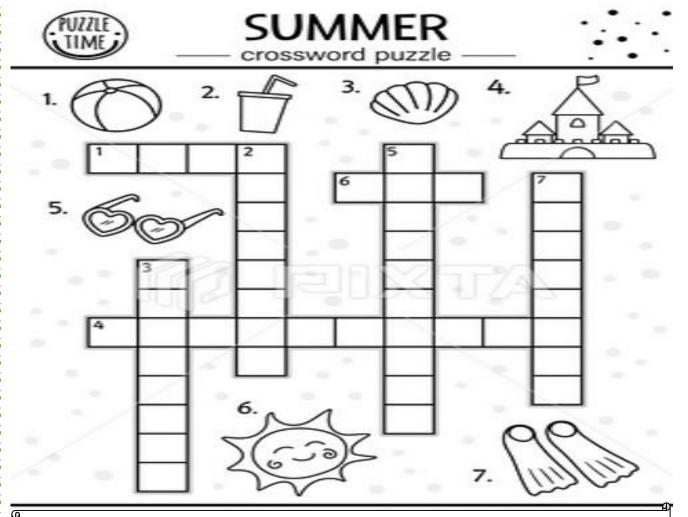
thing		
1		
2		
3		
4		
5		
6		

animal			
1		4.4	
2			
3			
4			
5		-	
6		-	

Pronoun

• Look at the picture and circle the correct pronoun.



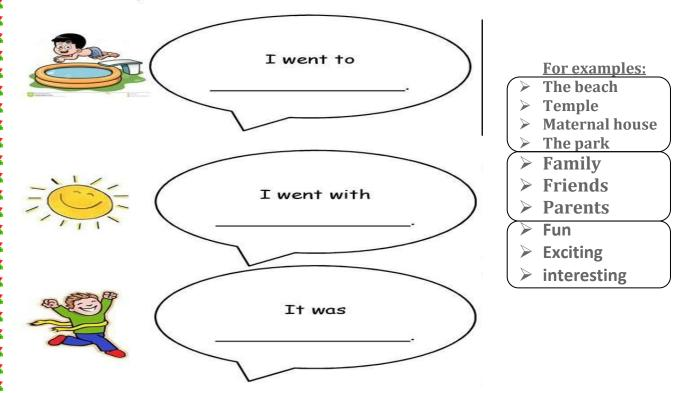


HINT: FLIPPERS, SUN, BALL, LEMONADE, SEASHELL, SAND CASTLE, SUNGLASSES

Complete the story:-One day the < s_n was shining. The d_g was sleeping. The sleeping. But the "Help! Help!" she cried. _at and the hid in a en flew jumped , and the into a went on shining.

In June we went to a	The state of the s
where my	lives. She has a farm.
On her farm there are many an	imals. There are two
, a	with
	and a
its, tl	nree,
	2 0
oneas well	l as a
and a	Every morning she
feeds her animals with	
orThe	y drink water from a
on the fa	rm.
water the state of	

MY SUMMER VACATION



• Climb to the top



Take away the **g** and add a **t** and **h** at the beginning.

Take away the l.

Add \mathbf{g} and \mathbf{r} at the beginning.

Take away the \mathbf{g} and move the \mathbf{l} .

Change the **u** and **e** to an **o** and a **w**.

Change the **b** to a **g**.

Change c to a b.



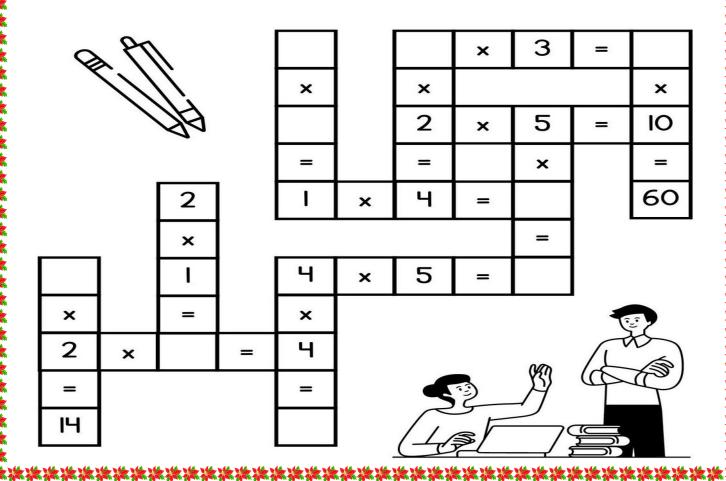
• <u>Picture talk:-</u>	Picnic
Q1) Who went on a picnic? Ans	
Q2) What they have packed ? Ans	
Q3) What did Emily and her family do on their picnic? Ans.	Emily and her family went on a picnic. They packed sandwiches, fruits, and drinks. They spread a blanket on the grass and enjoyed their meal. Emily's favorite
Q1) Who is Thomas? Ans,	My little brother
Q2) What is the age of Thomas? Ans,	I am Billy, he is my younger brother Thomas. He is 5
Q3) What he loves to play? Ans,	years old. He loves playing football. I help him with his
Q4) Who help Thomas in studies? Ans,	studies. He is very cute and I love him

Mathematics


- Do practice of 2-digit Numbers and 3 -digit Numbers
- Roll number-8 to 14, Make an interactive model of (any one) (Addition, subtraction, ordinal numbers, table booklet 2-10)

Write in each missing addend to complete the equations below:		
3 + () = 8	8 + 🔘= 10	
+ 2 = 9	+ 3 = 6	
5 + () = 6	2 + ()= 4	
I + ()= 8	5 + <u> </u>	
+ 2 = 10	+ 4 = 4	
6 + () = 7	7 + 🔵 = 8	

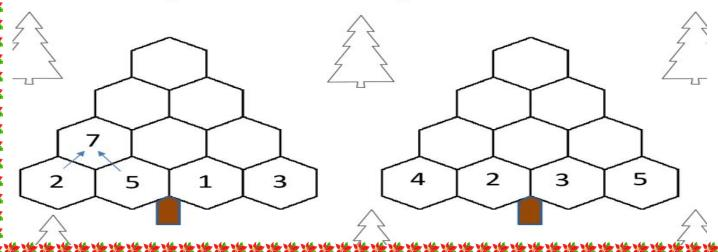
Multiplication Crossword



Solve the sums and colour according to the given code:-



- Addition (word-problems):-
- Each missing number is the total of the two numbers below it.



• Word problem:-

	<u>word problem</u>	
		WORKING OUT
1)	There are 5 .	
	There are 2 .	
	What is the sum? 5 + 2 =	
2)	There are 3 1 .	
	3 more come.	
	How many in all?	
3)	I have 4 🗢 .	
	I buy 4 omore.	
	How many do I have now?	
4)	Jack has 2 👚	
	Jill has 4	
	How many in all?	
5)	There are 7	
	2 more come.	
	How many are there now?	
6)	I have 3	
	I buy 5 more.	
	How many do I have now?	

Ordinal Number:-



Which animal is the:

- 1. Third _____
- 2. Seventh
- 3. First _____
- 4. Eighth _____
- 5. Second _____

- 6. Fourth _____
- 7. Ninth _____
- 8. Sixth _____
- 9. Fifth _____
- 10. Tenth

E.V.S

- Learn Chapter 3 Different Types Of Houses and Chapter 4 Food We Eat
- Roll Numbers 15 to 21(Any one)
 (Food from plants and animals ,3 Types of food groups, Model of any one type of house)


It's me!			
l			

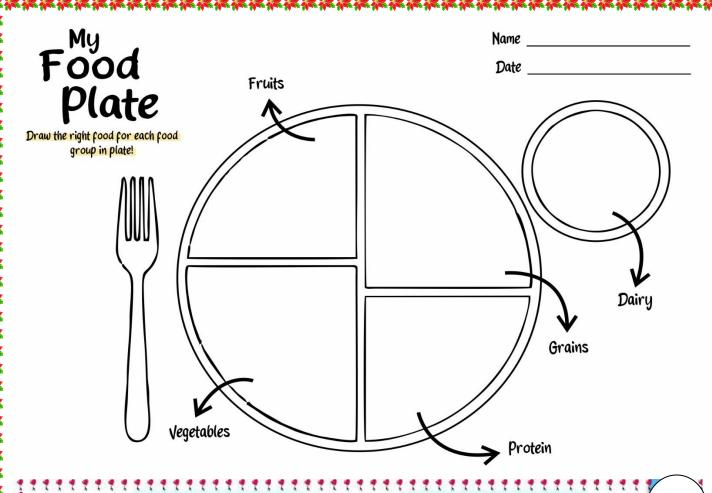
All About Me?

l am	years old
I live in	
My	Birthday!
9	Joals!
0	
0	
0	

My	Top	Cist!
Animal: _		
Book: _		
Sport: _		
Movie: _		
Singer: _		
Song: _		
Color: _		
Food: _		
Drink: _		

Unscramble the letters and write the name of the picture.









All About My Dad

By:______Age:____

1		N. Carlo	Da.
A		D. Fr	
		608	3
	MAG.	P	U
1	M		

and an area	
My dad's name is	
He is years old.	
My dad's favorite thing to do is	
My dad's favorite food is	
His favorite thing to	
drink is	
We like to dotogether	
and he helps me	
My favorite thing to do with my dad is	
Dad is happiest when	
I love my dad because	
Love,	Talento Talento

- पाठ 3 हमारे प्रिय त्योहार याद करें।
- पाठ ४ तितली कविता , शब्दार्थ पर्यायवाची और विलोम शब्द याद करें ।
- दिए गए कार्य करें:-अनुक्रमांक:- 22 से 28 छोटी सी कविता (A3 sheet) (विलोम शब्द ,पर्यायवाची शब्द ,वचन बदलो(A3 sheet)



चित्र देख कर नीचे दिए गए वाक्य पूर्ण करे।

1000	-	Δ		3		- X	BC .
2	स्कपर	दिए गए	चित्र	H	बच्च	रह	ま し
3.	OITIN	147 17	1 21 41			 111	60

- २. चित्र में कुल _____ बच्चें है।
- ३. चित्र में _____ बच्चें झूला झूल रहे हैं।
- ४. एक _____ और एक ____ फुटबॉल खेल रहें हैं।
- ५. चित्र में कुल _____ बड़े पेड़ हैं।

संज्ञा

चित्र को ध्यान से देखकर खाली स्थान भरो।



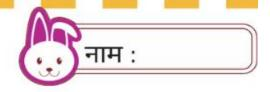
- आकाश में तीन..... उड़ रहे हैं।
- चित्र मेंका एक पेड़ है।
- पेड़ के पास एक..... रखी है।
- सूरज...... के पीछे छिप गया है।
- घर में तीन नीले रंग की......है।
- चित्र में.....घास खा रही है।

वचन

एक	वचन	बहुवचन		
	तितली			
	तोता	5 5		
	चूहा			
	लड़की	7		
EL J.S.S	बिल्ली			
	गिलहरी	454545 454545 454545		

	7 7	(
ched	खिल	`
4,0	9(1	





1 .फूलो के नाम छांट कर लिखो

पा	रि	जा	त	ल
मे	गु	দ	म	च
कि	ला	क	सा	मे
श	ब	दा	लि	ली
হা	में	कु	सु	म

2.____

3.____

4.____

5.____

6.____

• चित्र को देखो और सही उत्तर लिखो:



1. आसमान में सुंदर	दिखाई दे रहा है
--------------------	-----------------

2. एक लड़की उड़ा रही है |

3. दो रेत से खेल रही हैं और उनके पास गेंद हैं

4. नीली कमीज़ पहनी लड़की के हाथ में पीला है |

5. दो गेंद से खेल रहे हैं |

Computer

- > Do Worksheet 1 given in computer book page no. 23.
- Draw a beautiful scenery in MS Paint also mention your name class and section in drawing. Take printout of it in A4 sheet.

General knowledge

• Learn the work done in class.

Art and Craft

• Make a "unique art" drawing on A3 sheet.

